# **Review Paper**

#### A Review on Avocado Seed: functionality, composition, antioxidant and antimicrobial properties

## Abstract

The seed of avocado is considered as one of the non-edible part of the fruit, which are usually discarded as residues and can cause ecological problems. Exploring the possible dietary and therapeutic potentials of especially such underutilized wastes will in addition reduce the possible environmental waste burden. The objectives of this review article was to alert the functionality, chemical composition, antioxidant and antimicrobial properties of avocado seed for its possible dietary use and justification for its ethno-medicinal use. The composition like proximate (protein, fat, ash, moisture, fiber and carbohydreate), minerals (Ca, Zn, K, Na, P, Fe, Cu, Pb and Co), phytochemicals (Flavinoid, Tanine, Saponine, Total phenolics, Antioxidnt capacity, Oxalates, Phytates, Alkaloids) and Vitamins (A, B1, B2, B3, C and E) were reported to be present in the avocado seed in different proportions. Some poisonous phytochemicals are present in fresh seeds of avocado and not in the dry seeds, hence recommended to dry the seeds before processing for consumption. Its biological activities such as antioxidant, antihypertensive, fungicidal, larvicidal, hypolipidemic, and recently amoebicidal and giardicidal activities had reported. Therefore, it can be concluded that, the avocado seed is nutritionally valuable as the other parts of the plant based on the phytochemical and nutrients it constitutes. The consumption of avocado seed is reccomendable since it has high nutritional contents that make it enough for possible dietary and ethno-medicinal use.

Key words: Percea Americana, Composition, antioxidant, antimicrobial, Disease

### Introduction

The avocado (*Percea americana*) belongs to the *Lauraceae* family of tropical and mediterrenian trees and shrubs. It is originated from Mexico and Central and South America; for thousands of years and until today. It has been a popular food, for treating skin eruptions and medicinal purposes due to its high nutrition content as well as for its therapeutic properties. (Shruti and Padma, 2015). It is a source of carbohydrate, protein, fiber, essential micronutrients for human consumption such as, polyphenols, fats, oils, vitamins (vit. C, E, K, B1, B2, B6, B9) and minerals (P, Na, Mg, K, Fe and Zn) (Orhevba and Jinadu, 2011; Oluwole *et al.*, 2013, Maitera *et al.*, 2014, Harborne & Williams, 2000; Pennington & Fisher, 2009). Its low

sugar content makes avocado very recommendable source of high-energy food for those who are diabetic. It is highly consumed in the world due to the presence of unsaturated lipids and its relevance in improving and maintaining healthy heart and circulatory system (Maitera *et al*, 2014).

There is a global tendency towards industrial fruit processing and, following such processes byproducts are normally discarded. However, these byproducts can cause ecological problems such as increased numbers of insects and rodents. Thus, studies to investigate the benefits of these byproducts as sources of food supplements or medicinal products are needed (Ramos *et al*, 2004). Different parts of avocado pear were used in traditional medications for various purposes including as an antimicrobia. Exploring the possible dietary and therapeutic potentials of especially underutilized agro-food wastes will in addition reduce the possible environmental waste burden (Egbuonu *et al*, 2018).

The seed of avocado is one of the under-utilized nonedible parts of the fruit, which are usually discarded as residues. Conducting a research on non-edible parts of fruits is an emerging trend, which may prove to be very profitable in the near future. Mostly, because it involves an important reduction in the production of wastes and the fact that the non-edible parts of many fruits like avocado have high levels of valuable bioactive compounds, particularly natural antioxidants (Vinha *et al.*, 2013; Mensah *et al.*, 2015).

The seed of avocado is redundant during the processing of the pulp. The seed waste may represent a severe ecological problem. However, at the same time, it may be of interest to industry as a source of bioactive compounds. Its chemical composition is comprised of phytosterols, fatty acids, triterpenes, and two new glucosides of abscisic acid. Biological activities of the avocado seed such as antioxidant, antihypertensive, fungicidal, larvicidal, hypolipidemic, and recently amoebicidal and giardicidal activities have been reported (Noorul H *et al*, 2016).

According to several studies, the hypolipidemic effects of the avocado seed focused on methanolic extracts (Asaolu *et al*, 2010) and aqueous extracts (Ozolua *et al*, 2009). The result shows that, hypolipidemic effects provides an interesting alternative since the seed represents 13-18 % (Ortiz *et al*, 2004) of the avocado fruit and is discarded during avocado pulp processing. Adeyemi *et al* states that, uses of avocado pear seed include use in the management of hypertension, diabetes, cancer and inflammation (Adeyemi *et al*, 2002, Ojewole *et al*, 2006, Anaka *et al*, 2009). Several beneficial medicinal properties of compounds present in the avocado seed have been reported, which are related to the elevated levels of phenolic compounds (64% in seed, 23% in peel, and 13% in pulp). In addition, the seeds and peels of avocado also contribute 57% and 38% of the antioxidant capacities of the entire fruit, respectively (Wang *et al*, 2010). Thus, this review article was aimed at reviewing the proximate, functional, anti-nutrients and antimicrobial properties of avocado seed to aware basis for its possible dietary use and justification for its ethno-medicinal use.

#### **Functionality and Composition**

As discussed in (Table 1) below, different researchers i nvestigates the nutritional composition: proximate, min erals and phytochemical of avocado seed in different countries. Most of them concluded that, avocado seed possesses nutritional qualities that may be further investigated for application in food industry rather than constituting waste or nuisance to the environment (Ifesa n et al, 2015, Omolara et al, 2017, Arukwe et al, 2012, Egbuonu et al, 2018, Macey et al., 2015). Similarly, avocado seed was also assessed for some vitamins contents and antioxidant properties (in vitro and in vivo), using standard protocols. Their result shows that, there are rich amounts of phytochemicals with the avocados seed containing significantly greater amounts of flavonoids and oxalates than the other species (Anthony et al, 2017 & Omolara et al, 2017). Kahn, 1987 states that avocados seeds are a potential starch source due to their content around 30%. He stated that, the microscopic evaluation of the elements showed that the presence of characteristics similar to those of corn. The parameters of gelatinization and viscosity are from type C (restricted dilation), which

suggests their possible use in food that must be heated up at 100°C (212°F), such as soups and sauces.

Maryam et al., 2016, states that, the optimum conditions in the manufacture of dextrin from avocado seed was obtained in the treatment concentration of 0.15 N HCl, the heating time of 30 minutes and the heating temperature of 90°C. Abebe Reda et al. 2015, had obtained bioethanol by dilute acid hydrolysis of avocado seed wastes (6.365%) which was highly satisfactory and hence, it is promising feedstock for bioethanol production. Besides, the elemental analysis of their work was performed with no detection of chromium and smaller concentration of lead (0.79 mg/L) as compare to the others. Talabi et al, 2016, states that, Persea americana is a good source of dietary protein and its high fat content could contribute calories to man and animal ration. The limitation to the full utilization of avocado seeds is the high concentrations of antinutritional factors (tannin, phytic acid and alkaloids) which renders it useless for human and animal nutrition. However, processing methods, such as soaking and boiling, reduced the levels of these antinutrients present in the raw seeds.

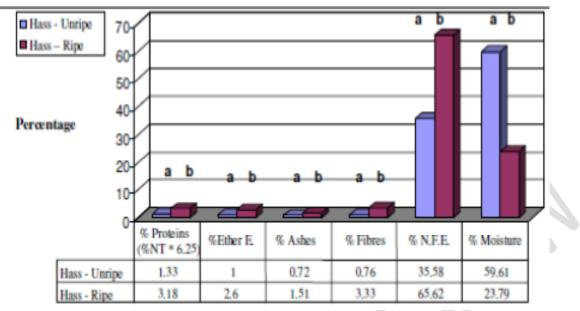
Chaudhary *et al*, 2015, reviewed that, everyone knows about Avocados but some of us did not know that Avocado Seeds are full of great health benefits. Avocado Seeds have more antioxidants than most fruits and veggies on the market and polyphenols like green tea, plus they are full of more soluble fiber than just about any other food. In fact Avocado Seed has 70% of the antioxidants found in the whole Avocado, Avocado Seed Oil is also full of antioxidants, lowers cholesterol, helps fight off disease, and studies show that Avocado Seed has more soluble fiber than oatmeal and just about any other food. Avocado Seed helps to prevent cardiovascular disease, lower cholesterol and prevent strokes (Chaudhary *et al*, 2015)

In Tanzania, Henry *et al*, 2015, coducted a research on nutritional effeciency of avocado seed. They reported that, both dry and fresh avocado seeds were tested for presence of saponnin, flavonoids, tannin, carbohydrates , proteins and vitamin C. Tannins and flavonoids were indicated only in fresh avocado seeds but none in dry samples. Saponins were found in both dry and fresh seeds. Proteins, carbohydrates and Vitamin C were indicated in both fresh and dry seeds. The compounds are reported to be present in the edible part of avocado in different proportions.

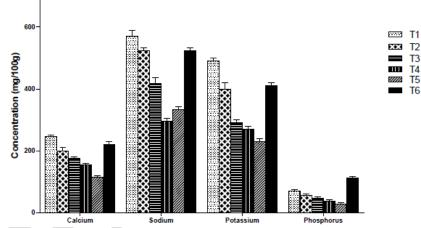
Interestingly, Tannin, a widely distributed compound in most unripe fruits, with the main role in protection of the fruit from predation. They concluded that, that the avocado seed is nutritionally valuable based on the phytochemical and nutrients it constitutes. Tannins that are said to be poisonous are normally present in fresh seeds and not in the dry seeds, hence recommended to dry the seeds before processing for consumption (Henry *et al*, 2015).

Parameters		Ifesan et	· · · · · · · · · · · · · · · · · · ·		Arukwe <i>et al</i> ,	Egbuonu et al.	Macey e
		al, 2015			2012	2018	al, 2015
Proximate	Moisture	8.6	$34.28 \pm 0.45$		9.92±0.01	13.09±0.14	14.05
(%)	Fat	14.1	6.66 ±0.10		$16.54 \pm 2.10$	0.33±0.00	0.71
	Fibre	7.1	$26.33 \pm 1.53$		3.10±0.18	2.87±0.00	4.91
	Ash	2.4	$3.50 \pm 0.5$		$2.40 \pm 0.19$	3.82±0.00	2.83
	Protein	23.0	$1.33 \pm 0.0$		17.94±1.40	2.64±0.01	7.75
	Carbohydrate	e 44.70	$54.23 \pm 0.00$	02	48.11±04.13	80.12±0,16	74.65
Mineral	Ca	0.82	0.43		$14.15 \pm 3.01$	NR	
	Zn	0.18	0.05		$0.09 \pm 0.01$	NR	
(mg/100g)	K	4.16	14.50		$100.83 \pm 5.64$	NR	
	Na	1.41	0.20		0.30±0.02	NR	
	Р	0.09	NR		$31.33 \pm 6.11$	NR	
	Fe	NR	0.55		0.31±00.03	NR	
	Cu	NR	0.01		0.98±0.13	NR	
	Pb	NR	0.00		NR	NR	
	Со	NR	0.00		NR	NR	
Phytoche	Flavinoid	0.11	$20.33 \pm 0.01$		$1.90 \pm 00.07$	1.81±0.01	
micals	Tanine	1.41	$0.76 \pm 0.17$		$0.24 \pm 0.12$	1.14±0.01	
(%)	Saponine	4.44	$0.52 \pm 0.42$		$19.21 \pm 02.81$	8.10±0.01	-
	Total phenolic		NR		NR	0.29±0.01	-
	Antioxidnt	44.65	NR		NR	NR	1
	capacity						
	Oxalates	NR	$4.40 \pm 0.30e$		NR	NR	-
	Phytates	NR	$0.44 \pm 0.01b$		NR	NR	_
F	Alkaloids	NR	$5.40 \pm 0.00b$		$0.72 \pm 0.12$	2.14±0.00	1
Vitamins							1
	Anthony et al, 2017		Omolara et al, 2017				1
F	A	$10.1 \pm 0.01$	96.87 mg/g NR			NR	
		mg/100g	90.07 mg/g	1.11			
	B1	$0.33 \pm 0.00$	5.87µg/100g NR			NR	_
F	B2`	$0.29 \pm 0.00$	NR	NR		NR	-
	52	mg/100g	1 III	1111			
F	B3	$0.06 \pm 0.00$	NR	NR		NR	-
	55	mg/100g	1111	1,11			
F	С	$97.8 \pm 0.00$	6.98	NR		NR	1
		mg/100g	0.20	1,10			
	Е			NR	NR		1
		mg/100g	3.64 μg/100 g				
	NR = Not r		. 8	1		1	1


Table -1: Composition of Avocado seed (proximate, minerals, antioxidant and vitamins) by different researchers



**Figure 1**: Percentage evolution of protein, ether extract, ashes, nitrogen-free extract and moisture in stones of Hass avocado (source: Olaeta et al, 2007).



**Figure-2:** Effect of processing on mineral composition (mg/100 g on dry matter basis) of avocado seeds (source, Justina Y. Talabi *et al*, 2016)



**Figure 3:** Shapes of starch granules found in avocado seed powder. A) Starch granules with oval shape. B) Some modified starch granules with irregular morphology (white arrow) (sourse, Olivia Tzintzun-Camacho , *et al*, 2016).

#### Antioxidant and antimicrobial properties

Avocado seed contains elevated levels of phenolic compounds and exhibits antioxidant properties. Researchers investigated the effect of Avocado Seed Flour (ASF) on the lipid levels in mice on a hyperlipidemic diet. The total phenolic content in the methanolic extract was  $292.00 \pm 9.81$  mg gallic acid equivalents/ g seed dry weight and the antioxidant activity resulted in 173.3 µmol Trolox equivalents/g DW (María *et al*, 2012). The therapeutic use of avocado and its oil can be attributed to the presence of a diverse array of bioactive compounds. Bioactive compounds are responsible for various pharmacological activities exhibited by the butter fruit and its oil (Shruti and Padma, 2015).

According to Cardoso *et al*, 2016, the high nutritional v alue and biological activities of avocado, as antioxidant, antimicrobial and analgesic properties, have been thoro ughly investigated. The results indicate that the avocado seed is a potential source of antimicrobial substances and arouses considerable interest in new research with more purified extracts for the identification of compounds responsible for the antimicrobial activity. Glutathione as an antioxidant protects cells against reactive oxygen species and other toxic substances (Usha and Suriyavathana, 2012). Leaf and seed extracts of avocado have been used for a variety of medical application including treatment of diarrhoea, dysentery and as an antibiotic (Lahav and Whiley, 2002).

Oil extracted from avocado seed was assayed for its physiochemical properties and antioxidant potential using various standard methods. The physiochemical pa rameters determined were; acid value  $(4.51 \pm 0.08 \text{ mgK} \text{ OH/g})$ , % FFA (2.26±0.08), peroxide value (2.40±0.57 mg O2/Kg), ester value (31.26±0.03 mgKOH/g). The

results of the antioxidant activities of the seed oil showed that the flavonoid content  $(80 \pm 1.41 \text{ mgQE/g})$  was ~10 folds higher than the phenolic content  $(8.27 \pm 0.06 \text{ mgGAE/g})$  (Adaramola *et al*, 2016).

The oral  $LD_{50}$  for ASF was 1767 mg/kg body weight, and treatment with avocado seed flour (ASF) significantly reduced the levels of total cholesterol, LDL-C, and prediction of the atherogenic index. Therefore, the antioxidant activity of phenolic compoun ds and dietary fiber in ASF may be responsible for the hypocholesterolemic activity in a hyperlipidemic model of mice (María *et al*, 2012). The Polyphenols, Vitamin C, carotenoids, vitamin E are compounds with antioxidant effects that help to protect cells from free radical harm. These compounds also have anti inflamm atory effects that may help prevent atherosclerosis or the thickening and hardening of the arteries associated with heart disease (Dreher *et al*, 2013).

Egbuonu *et al*, reported that, the avocado seed extract (ASE) elicited antibacterial activity (mm) against *Prote* us mirabilis ( $23 \pm 0.14$ ), Staphylococcus aureus ( $16 \pm 0$ .04) and *Pseudomonas aeruginosa*  $(15 \pm 0.11)$  though lower than the corresponding activity by the standard, Ciprofloxacin. They also reported that, ASE had higher activity  $(18 \pm 0.31 \text{ mm})$  against the fungus, Aspergilus niger compared with the standard antifungal, Ketoconazole  $(8 \pm 0.22 \text{mm})$  while it had a comparable activity as the standard against Candida albicans but no activity against Penicillum notatum in contrast to the standard drug ( $6 \pm 0.24$ mm). Avocado seed had a broad spectrum antibacterial activity, a selective antifungal activity and an overriding activity against Aspergilus niger (Egbuonu et al, 2018). Dennis et al 2017, reported that, ethanol extract of avocado seed has an antibacterial effect in vitro against Porphyromonas gingivalis with 50% - 60%.

Ruth *et al.*, 2014, states that, there is secondary metabolite compounds contained in avocado seed. They determined cytotoxic effect from aqueous and ethanolic extracts of avocado seeds against T47D breast cancer cell lines. Thus, ID50 values obtained by using MTT assay on aquoues extract, ethanolic extract, and doxorubicin hydrochloride were 5560.2, 107.15 and 0.26  $\mu$ g/mL respectively. The result of the study by Zakariya *et al.*, 2016, indicates that the daily oral administration of the aqueous and phenolic extract of *Persea americana* seed for a period of 3 weeks at a dose of 500 mg/Kg has shown a Hepatotoxic effect.

The study by Neboh EE *et al.*, 2016, shows that administration of methanolic seed extract of significantl y affected the intrinsic pathway (APTT) more than the extrinsic pathway (PT) in treated mice. Although both pathways were affected, the extrinsic pathway (PT) was however significantly affected at higher doses of the extract whereas all the doses administered caused a significant change in the intrinsic pathway (APTT) compared to the control mice.

Avocado methanolic seed extract can be useful in anticoagulant therapy in treatment of coagulation disorders. However, consumption in treatment of other conditions should be properly monitored to avoid doses capable of causing prolonged coagulation. Experiments conducted by Ozolua *et al.*, 2009, to determine the oral median lethal dose (LD50) and other gross toxicologica 1 manifestations on acute basis indicatesd that, the animals were administered 2.5 g/kg per day of the extract for 28 consecutive days. Animal weight and fluid intake were recorded during the 28 days period. Terminally, kidneys, hearts, blood/sera were obtained for weight, haematological and biochemical markers of toxicity. Results show that the LD50 could not be determined after a maximum dose of 10 g/kg. Subacute treatment with the extract neither affected whole body weight nor organ-tobody weight ratios but significantly increased the fluid intake (P < 0.0001).

Adesina *et al*, 2016 investigated that, the percentage mortality of the mosquito species was tested after 24 hrs of exposure to different concentration of the seed extracts. Mortality was dose dependent; ethyl acetate extract recorded higher mortalities after 24 hours at 40 $\mu$ l and similar trend was equally observed in other extracts. LC50 value was lowest for chloroform extract thus suggested to be more toxic than other extracts evaluated.

According to the study of Daihan et al, 2016, avocado seed used in traditional medicine for the treatment of various ailments and has antibacterial, antifungal, antiviral and wound-healing properties. They reported that, antioxidant potential of plant extracts was evaluated by means of total phenolic, total flavonoids content and DPPH radical scavenging activity. The highest phenolic and flanovoid content was observed in methanol extract while the lowest was achieved in aqueous extract. At concentration of 500 g/mL, DPPH radical scavenging activity was found to be highest in methanol extract (70%) and lowest in aqueous extract (51%). Antibacteri al activity of different extracts was evaluated by using the disk diffusion method. Highest antibacterial activity was observed with methanol extract against S. pyogenes, while minimum activity was observed with aqueous extract against E.coli.

Results of the research by Kristanti *et al*, 2017, showed that both all level doses of infusion and methanolic extract of avocado seeds have a significant reduction on the mice paw edema. They also reported that, all level doses of methanolic extract of avocado seeds have a significant reduction on the number of abdominal writhes induced by acetic acid, but only the lowest dose of infusion showed a significant reduction. Their findings suggest that avocado seeds contains potential a nti inflammatory and analgesic compounds which support its traditional use.

The study by Temitope et al, 2017, also indicates that essential oils serve as an important source of antibacterial compounds that may provide renewable sources of useful antibacterial drugs against bacterial infections in human. According to their result, the essential oils from the stem bark of Persea americana and *seed* shows varying degrees of antibacterial activity against clinical isolates. From the study, it can be inferred that essential oil extract shows significant inhibiting effects Gramgrowth on positive (Staphylococcus aureus) and Gram-negative bacteria (Escherichia coli).

Several researchers portrays, the medicinal importance of avocado seed. Thus, the efficacy of stem bark of *Persea Americana* and *seed* against these microorganis ms provides a scientific ground for the application of the herb in the prevention and treatment of bacterial infections caused by various pathogenic bacteria such as *Staphylococcus aureus* and *Escherichia coli*, which have the ability of developing resistance to antibiotics (Akujobi *et al*, 2016, George and William, 1985, Hugo *et al* 2016, Kumar *et al*, 2004, Olonisakin, 2014, Parekh and Chanda, 2008 and Wangensteen *et al*, 2004).

# Conclussion

There were different studies to investigate the benefits of avocado seed as sources of food supplements or medicinal products. As reviewed from different literatur es, the avocado seed is not only important for nutritiona l value, but also applicable for different medicinal purp oses. Researchers investigates the nutritional compositi on: proximate, minerals and antioxidant and antimicrob ial properties of the avocado seed. Most of them reporte d that, it possesses nutritional qualities that may be furt her investigated for application in food industry rather t han constituting waste or nuisance to the environment. I ts biological activities such as antioxidant, antihyperten sive, fungicidal, larvicidal, hypolipidemic, and recently amoebicidal and giardicidal activities had reported. Therefore, it can be concluded that, the avocado seed is nutritionally valuable as the other parts of the plant based on the phytochemical and nutrients it constitutes. The consumption of avocado seed is recommendable since it has high nutritional contents that make it enough for possible dietary and ethno-medicinal use.

## References

Abebe Reda Woldu, Yenework Nigussie Ashagrie and Yeshitila Asteraye Tsigie. (2015). Bioethanol Productio n from Avocado Seed Wastes Using Saccharomyces Cerevisiae. American Journal of Environment, Energy and Power Research Vol. 3, No. 1, January 2015, pp. 1 - 9, ISSN: 2329 - 860X (Online) Available online at www.ajeepr.com

Adaramola B., Onigbinde A., and Shokunbi O., (2016). Physiochemical properties and antioxidant potential of Persea Americana seed oil. *Chemistry International* 2(3) 168-175

Adesina J M, Jose A R, Rajashekar Y, Ileke KD., (2016). *Persea americana* (Mill.) seed extracts: Potential herbal larvicide control measure against *Anopheles gambiae* Giles, 1902 (Diptera: Culicidae) Malaria vector. ISSN: 2348-5906 CODEN: IJMRK2; 3(2): 14-17

Adeyemi O O, Okpo S O, Ogunti OO (2002). Analgesic and anti-inflammatory effects of the aqueous extract of leaves of *Persea americana* Mill (Lauraceae). *Fitoterapia* 73(5): 375-380.

Akpabio UD, Akpakpan AE, Matthew IE, Akpan AU.,(2011). Extraction and characterization of oil from Avocado pear (*Persea americana*) and native pear

(Dacryodes edulis) fruits, World Journal of Applied Science and Technology, 3:27-34.

Akujobi C, Anyanuwa B, Onyezie G, Ibekwe V (2004) Antibacterial activities and preliminary phytochemical screening of four medicinal plant. J of Appl Sci.

Anaka ON, Ozolua RI, Okpo SO (2009). Effects of the aqueous seed extract of *Persea americana* mil (Lauraceae) on the blood pressure of sprague dawley rats. *African Journal of Pharmacy and Pharmacology* 3(10): 485-490.

Anthony C E.,, Chinazum O., Okechukwu C A., Uchendu OM., (1017). Vitamins Composition and Antioxidant Properties in Normal and Monosodium Glutamate-Compromised Rats' Serum of Persea Americana (Avocado Pear) Seed. *Open Access Journal of Chemistry Volume 1, Issue 1, 2017, PP 19-24* 

Arukwe, U., Amadi, B.A., Duru, M. K.C., Agomuo, E.N., Adindu, E. (2012). Chemical composition of persea americana leaf, fruit and seed., *IJRRAS 11 (2)* 

Asaolu MF, Asaolu SS, Oyeyemi AO, Aluko BT (2010) Hypolipemic effects of methanolic extract of Persea americana seeds in hypercholesterolemic rats. *J Med Sci 1(14):126–128* 

Cardoso PF, JA Scarpassa, LG Pretto-Giordano, ES Otaguiri, SF Yamada-Ogatta, G Nakazato, MRE Perugini, IC Moreira, GT Vilas-Boas (2016). Antibacterial activity of avocado extracts (*Persea americana* Mill.) against *Streptococcus agalactiae/.FYTON ISSN 0031 9457 (2016) 85: 218-224* 

Chaudhary P., Khamar J., and Sen D J., (2015). Avocad o: the holistic source as a natural doctor. World Journal of Pharmaceutical Research JIF Impact Factor 5.990 Volume 4, Issue 8, 748-761. Review Article ISSN 2277-7105

Daihan S., Aldbass A M., Alotebi L M., & Bhat R S., (2016). Antioxidant and antimicrobial activity of whole seed extracts of *Perseaamericana Mill* Indian J. Pharm. Biol. Res.; 4(4):15-18

Dennis, C N. and Wulandari S.(2017). Antibacterial effect of ethanol extract of the avocado seed (*Persea Americana* Mill.) as an alternative root canal Irrigants against *Porphyromonas Gingivalis* (*In Vitro*). ISSN

Print: 2394-7489, ISSN Online: 2394-7497, IJADS 2017; 3(1): 89-93 © 2017 IJADS

Dreher ML et al. (2013). Hass Avocado Composition and Potential Health Effects *Critical Reviews in Food Science and Nutrition;* 53:738–750

Egbuonu ACC, Opara IC, Onyeabo C, Uchenna NO (2018). Proximate, Functional, Antinutrient and Antimicrobial Properties of Avocado Pear (*Persea americana*) Seeds. J Nutr Health Food Eng 8(1): 00260. DOI: 10.15406/jnhfe.2018.08.00260

George ET, William CE (1985) Pharmacognosy (12th edn.). Bailliere Tindall.

Harborne, J. B., & Williams, C. A. (2000). Advances in flavonoid research since 1992. *Phytochemistry*, 52(6), 48-504.

Henry L N., Mtaita U Y., and Kimaro C C., (2015). Nutritional efficacy of avocado seeds., ISSN: 2408-5472 Vol. 3 (5), pp. 192-196, August, 2015 Copyright ©2015 Global Journal of Food Science and Technology

Hugo WB, Russel AD, Brown SS (2016) Pharmaceutical Microbiology. Black Well Scientific Publications, US.

Ifesan, B.O.T., Olorunsola, B.O. and Ifesan, B.T., (2015). Nutritional Composition and Acceptability of Candy from Avocado Seed (*Persea americana*). *International Journal of Agriculture Innovations and Research.*, *Volume 3, Issue 6, ISSN (Online) 2319-1473* 

Justina Y. Talabi, Olukemi A. Osukoya, O. O. Ajayi and G. O. Adegoke (2016). Nutritional and antinutritional compositions of processed Avocado seeds. *Asian J. Plant Sci. Res.*, 6(2):6-12

Kahn, V. 1987. Characterization of Starch Isolated from Avocado Seeds. Journal of Food Science 52 (6): 1646– 1648.

Kristanti C D., Simanjuntak F P., I Dewi K P., Tianri S V., Hendra P., (2017). Anti-inflammatory and analgesic activities of avocado seed (*persea americana* mill.) Jurnal farmasi sains dan komunitas; 104-111 Vol. 14 No. 2 p-ISSN: 1693-5683; e-ISSN: 2527-7146 doi: http://dx.doi.org/10.24071/jpsc.142858

Kumar A, Samarth RM, Yasmeen S, Sharma A, Sugahara T, et al. (2004) Anticancer and radio-

protective potentials of mentha piperita. Biofactors. 22: 87-91.

Lahav E, Whiley AW., (2002). Irrigation and mineral nutrition. In: The Avocado: *Botany, Production and Uses. CAB International, Oxon, UK; pp. 259-297.* 

Macey A. Mahawan1, Ma. Francia N. Tenorio2, Jaycel A. Gomez and Rosenda A. Bronce (2015). Characterization of Flour from Avocado Seed Kernel. Asia Pacific Journal of Multidisciplinary Research Vol. 3 No. 4, 34-40 November 2015 Part V P-ISSN 2350-7756 E-ISSN 2350-8442 www.apjmr.com

Maitera O. N., Osemeahon, S. A., and Barnabas H. L., (2014). Proximate and elemental analysis of avocado fruit obtained from taraba state, nigeria., *ind. J. Sci. Res. And tech* 2(2):67-73

María E P R & Alicia O M., Germán C C & María D H., Leticia G S., Hugo N M., Marcela H O., (2012). Hypolipidemic Effect of Avocado (Persea americana Mill) Seed in a Hypercholesterolemic Mouse Model. *Plant Foods Hum Nutr (2012) 67:10–16 DOI* 10.1007/s11130-012-0280-6

Maryam, Anwar K.,and Santosa (2016). Utilization Starch of Avocado Seed as a Raw Material for Dextrin.Journal of Food Science and Engineering 6 (2016) 32-37doi: 10.17265/2159-5828/2016.01.005

Mensah, J.K., Golomeke, D., (2015). Antioxidant and antimicrobial activities of the extracts of the Calyx of Hibiscus Sabdariffa Linn. *Current Science Perspectives 1*, 69-76.

Neboh EE, Ufelle SA, Anele TI. (2016) Effect Of Methanolic Seed Extract Of (Avocado Pear) On Prothrombin Time And Activated Partial Thromboplastin Time In Mice.*Persea Americana. An Official Publication of Enugu State University of Science and TechnologyISSN: 2315 – 9650* 

Noorul H, Nesar A, Zafar K, Khalid M, Zeeshan A, Vartika S. (2016). Health benefits and pharmacology of *Persea americana mill.* (Avocado) . *Int. J. of Res. in Pharmacology & Pharmacotherapeutics Vol-5*(2) [132-141]

Olaeta J. A., Schwartz M., Undurraga P. and Contreras S., (2007). Use of hass avocado (*persea americana* mill.) Seed as a processed. Viña del mar, chile. 12 – 16 nov. 2007. Isbn no 978-956-17-0413-8. Olivia Tzintzun-Camacho1, *et al (2016)*. Development of a Bacterial Culture Medium from Avocado Seed Waste.PeerJ Preprints | https://doi.org/10.7287/peerj.preprints.2104v1 | CC-BY 4.0 Open Access

Olonisakin A (2014) Comparative study of essential oil composition of seed and stem bark of avocado essential life. J of Scie 16: 2.

Oluwole, S., Yusuf, K., Fajana, O., Olaniyan, D., (2013). Qualitative Studies on Proximate Analysis and Characterization of Oil From Persea *Americana* (Avocado Pear). Journal of Natural Sciences Research 3(2), 68-73.

Omolara, O. Oluwaniy, Friday O. Nwosu and Chinelo M. Okoye (2017). Comparative Study of the Constituents of the Fruits Pulps and Seeds of Canarium ovatum, Persea americana and Dacryodes Edulis. *Jordan Journal of Chemistry Vol. 12 No.2, 2017, pp. 113-125* 

Orhevba, B.A., Jinadu, A.O., (2011). Determination of Physico-Chemical properties and Nutritional contents of Avocado Pear (*Persea Americana M.*) Academic Research International 1(3), 372-380.

Ozolua RI, Anaka ON, Okpo SO, Idogun SE (2009) Acute and sub-acute toxicological assessment of the aqueous seed extract of *Persea Americana* Mill (Lauraceae) in rats. *Afr J Tradit Complement Altern Med* 6(4):573–578

Parekh J, Chanda SV (2008) Antibacterial activity of aqueous and alcoholic extracts of 34 Indian medicinal plants against some Staphylococcus species. Turk J Biol 32: 63-71.

Pennington, J. A. T., & Fisher, R. A. (2009). Classification of fruits and vegetables. *Journal of Food Composition and Analysis*, 22, 23-31.

Ramos MR, Jerz G, Villanueva S, Lopez-Dellamary F, Waibe R. and Winterhalter P. (2004). Two glucosylated abscisic acid derivates from avocado seeds (*Persea americana* Mill. Lauraceae cv. Hass). *Phytochemistry*; 65: 955-962

Raymond . Ozolua, Ogochukwu N. Anaka, Stephen O. Okpo, And Sylvester E. Idogun, (2009). Acute and subacute toxicological assessment of the aqueous seed Extract of *persea americana* mill (lauraceae) in rats.*Afr. J. Trad. CAM* (2009) 6 (4): 573 – 578 Ruth E.K., Junie S., Joko S., (2014). Cytotoxic activity of avicado seeds extract on T47D cell lines.int.Ress.J.Pharm. 5(7)557 – 559 http://dx.doi.org./10.7897/2230-8407.0507113

Shruti S R., and Padma T., (2015). A Review on Persea Americana Mill. (Avocado) - Its Fruit and Oil.*Vol.8, No.6, pp* 72-77.

Temitope OO, Akinola MO, Aladejana OM, Ogunlade AO (2017) Efficacy of Essential Oils from *Persea americana* Stem Bark and Seed Extracts. J Appl Microbiol Biochem. Vol. 1 No. 3:12

Umar Abdullahi Zakariya1, Umar Aliyu Umar1, Sabiu Murtala Dambazau1\* and Abdullahi Sulaiman (2016). Comparative Hepatotoxic Effects of Aqueous and Phenolic Extracts of Avocado (*Persea americana*) Seed in Wistar Albino Rats.*JBCRR*, 10(4): 1-6, 2016; Article no.IJBCRR.23196

Usha, V., Suriyavathana, M. (2012). Open Access Journal of Acute Med 2(2), 36-42

Vinha, A.F., Barreira, S.V.P., Castro, A., Costa, A., Oliveira, M.B.P.P., (2013). Influence of the storage conditions on the physicochemical properties, antioxidant activity and microbial flora of different tomato (*Lycopersicon esculentum* L.) cultivars. *Journal of Agricultural Science* 5(2), 118-128.

Wang W, Bostic TR, Gu LW (2010) Antioxidant capacities, procyanidins and pigments in avocados of different strains andcultivars. *Food Chem* 122(4):1193–1198

Wangensteen H, Samuelsen AB, Malterud KE (2004) Antioxidant activity in extracts from coriander. Food Chem 88: 293.